

# **LED FLAME LANTERN**

## Model No. EFL-140W-MD

A step above simple outdoor lighting, the Euri Lighting Flame Bulb Fixture decorates, illuminates and protects. Note-worthy and inventive, the LED-integrated outdoor lantern is designed with dusk-to- dawn technology, motion sensor detection and an enclosed flame bulb programmed with over 300 LEDs. At sunset, the enclosed flame bulb turns on flicker motion, then when motion is detected, the fixture turns to full brightness. Aside from ensuring safety and security, the decorative lantern offers an aesthetic appeal with water glass, bronze finish, and a swopping S-hook arm.





12.5W 3000K Soft White 12.5 Watts Twin Pack Flicker Free Driver Flame Bulb Wet Rated Included ò-Integrated LED Fixture

N/A

REPLACEMENT

with Water Glass Lens

#### **Electrical Specifications**

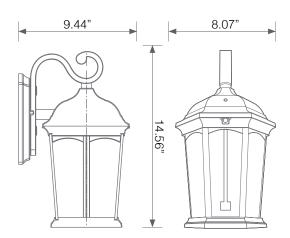
Model No.	Input Power	Input Voltage	Lumen Output	Beam Angle	Center Beam	ССТ
EFL-140W-MD	12.5 W	120 V	1200 lm	110°	N/A	3000 K

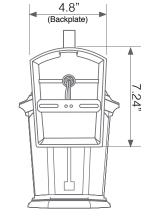
CRI	Luminous Efficacy	Power Factor	Input Current	Base	Lamp Lifespan	Estimated Yearly Cost
80	96 lm/W	0.7	0.1 A	Direct Wiring	50,000 Hrs.	\$ 1.50

**Mechanical Specifications** 


Rating	Operational Temperature	Inner Box QTY.	Master Box QTY.	Dimensions(in.)	UPC Code
Wet Rated	00°F - 00°F	N/A	2 pcs	8.07"(L) × 9.44"(W) × 14.56" (H)	811174032380

#### **Product Dimensions**





### **Product Photometric Data**



#### Euri Lighting İ A Division of IRTRONIX Inc.

20900 Normandie Avenue Suite B Torrance, CA 90502 | Tel: 888.743.5766 | Fax: 310.787.1166 | www.eurilighting.com ©2021 Euri Lighting. All Rights Reserved